

RG7 7 KVA **Military Generator**



.....

....

RG7 7KVA Military Generator

Generators are the systems which turn mechanical energy into electric energy and they provide continuous power requirements and energy needs of Armed Forces and law enforcement forces during battle with high efficiency at NATO standards. Generators are grouped according to their dimensions and types. AFSS can design, test and produce special sized generators between 2 KW and 1000 KW conforming to NATO Military standards. It produces super silent generators with 65 db sound level at 7 meters. Dual type generators which backup each other and also communicate, are other equipment of generator family. It creates solutions for the requirements of law enforcement forces as mobile and stable.

ADVANTAGES RG7 GENERATOR CONTAINS:

- The generator has the capability to get activated automatically in case the mains electricity coming to equipment shelter is cut.
- Military model AGM battery is used on RG7.
- Generator battery provides at least 40Ah capacity. (Battery has the capacity to activate the generator at least 3 times at -32°C ambient temperature using pre-heater.)
- RG7 has Diesel engine, F54, F34, F65 operate with fuel.
- Control board, has IP67 protection standard.
- Generator has the capability to operate at full-load for at least 8 (eight) hours by its own tank without any refuel.
- It enables 220 VAC/50 Hz single-phase output.
- The connectors on the generator are produced in accordance with MIL-DTL-38999 and/or VG95234 standards.
- 3 years of Guaranty.

Output Voltage	220 VAC	
Continuous Power	5 kW	
Output Power	7 kW	
Maximum Ampere	20 A	
Operating Temperature	-32 / +49 °C	
Storage Temperature	-40 / +60 °C	
Integrated Cooling System	Water Cooled	
Sound Level	75 dB @ 7m	
Maximum Operating Elevation	3000 m	
Protection Level	IP23	
System Weight	170 Kg ±5	
Connection Type	RS422 – TCP	
Generator Fuel Consumption	2,1 L/S	
DIMENSIONS (Main Engine Unit) (LengthxWidthxHeight)	922mm×538mm×701mm ±5	

-ENGINE SPECIFICATIONS-

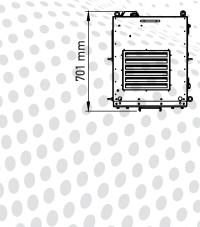
Engine	Kubota Z482
Engine Type	Water Cooled Vertical Diesel
Intake System	Natural Intake
Cooling	Liquid Cooling
Output Power	9,9 kW
Maximum Speed (rpm)	3600 rpm
Starting	Electrical Starter
Fuel Type	Diesel

-ENVIRONMENTAL TESTS—

Low Pressure (Operational)	Min. 3000 m
Solar Radiation	MIL-STD-810G, Method 505.5, Prosedüre I, Kategori A2
Low Temprature (Operational)	MIL-STD-810G, Method 501.5, Procedure II, 49°C+ Solar Radiation
High Temprature (Storage)	MIL-STD-810G, Method 501.5, Procedure I, 60°C
Low Temprature (Operational)	MIL-STD-810G, Method 502.5, Procedure II, -32°C
Low Temprature (Storage)	MIL-STD-810G, Method 502.5, Procedure I, -40 °C
Humidity	MIL-STD-810G, Method 507.5, Procedure II, Figüre 507.5-7
Rain	MIL-STD-810G, Method 506.5, Procedure II
Vibration	To MIL-STD-810G, Method 514.6, Procedure I, Category 4, Table 514.6 C-VI, Figure 514.6 C-3 (3 axes)
Shock	MIL-STD810G, Method 516.6, Procedure I, Functional shock, 20 g 11 ms, Table 516.6-II, Sawtooth 3 axis.
Dust and Sand	MIL-STD-810G, Method 510.5, Procedure I, Procedure II

- EMI/RFI SPECIFICATIONS -

	MIL-STD-461E/F Standard	CE102, RE102, CS101, CS114, CS115,	
		CS116, RS103 Procedures	



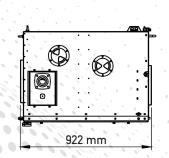
.....

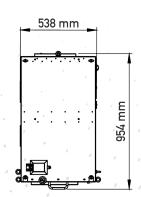
....

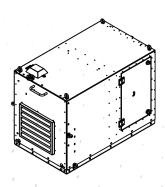
.....

Г

Г








٦

MF1005 GENERATOR CONTROL BOX



- It is positioned on the generator so that user can easily interfere in case of maintenance.
- It shows existing error and health status of the generator.
- It has 95% BIT capability.
- It is designed as per IP67 Standards. It also provides the opportunity to reach last 500 detailed log thanks to diagnostic.
- It enables to operate in 9-36 volts range.
- The signals trasnferred only with connectors, there is no need for panel.
- It is conformant to MIL-STD-810G and MIL-STD-461E/F standards.

Dimensions (Widthx- lengthxheight)	140x213x160 ±5 mm	Weight	3,1 kg ±0.1	Communica- tion Protocol	CANBUS J1939 - RS485 - RS422
---------------------------------------	-------------------	--------	-------------	-----------------------------	---------------------------------



17	DIAGNOSTIC	
18	AC CURRENT	
19	AC VOLTAGE	
20	FREQUENCY	
21	5 SECONT TO BIT	
22	2 HOUR COUNTER	
23	VOLTAGE	
24	FUEL LEVEL	
25	PRESSURE	
26	TEMPRATURE	

1	BLACKOUT MODE	9	HIGH CURRENT LED
2	LOW VOLTAGE LED	10	FREQUENCY ERROR LED
3	HIGH TEMPRATURE LED	11	AUTOMATIC START
4	LOW PRESSURE LED	12	MANUEL START
5	WATER ALERT LED	13	GLOWING
6	SINGLE PHASE LED	14	START
7	THREE PHASE LED	15	FUEL PUMP
8	VOLTAGE ERROR LED	16	EMERGENCY STOP